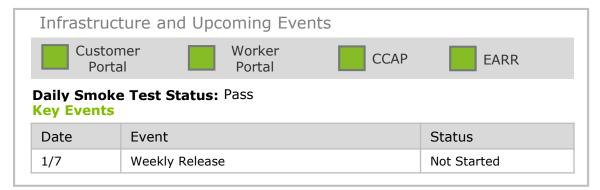
Production Daily Health Report

Friday January 6th, 2017 (10:00 AM EDT)



Status	Transferred	QC Passed	QC Pending	Held
Passed	Pending	0	1554	0
Passed	Pending	0	5746	0
	Passed	Passed Pending	Passed Pending 0	Passed Pending 0 1554

Batches

Executed	Failed		Passed	Held / Not Scheduled*
181	1		180	138
Batch Name	Status		Im	npact
Benefit Issuance	Passed			
Mass Update	Passed			
Self Service Portal	Passed			
Reports	Passed			
Support Functions	Passed	TM-MSPTD-DLY batch Job Failed, RIB-11601 is raised to track the issue.		
Notices	Passed			
EDM	Passed			

Interfaces

Critical Trading Partner	Transfer Status	QC Status	Impact
MMIS	Passed	Passed	
FIS (EBT)	Passed	Passed	
Child Support	Passed	Passed	
SSA	N/A	N/A	
Bank of America	N/A	N/A	
Santander	N/A	N/A	
Welligent	N/A	N/A	
Carriers & NFP	Passed	Passed	
DCYF	Passed	Passed	

^{*}This includes jobs that are monthly that have not hit their execution date as well as jobs that have known issues.

RIBridges Top Issues Impacting Cases

Friday January 6th, 2017 (10:00 AM EDT)

47

Cases without Coverage due to Top Issues

P1 Incidents

3 P2 incidents

1629 P3 incidents

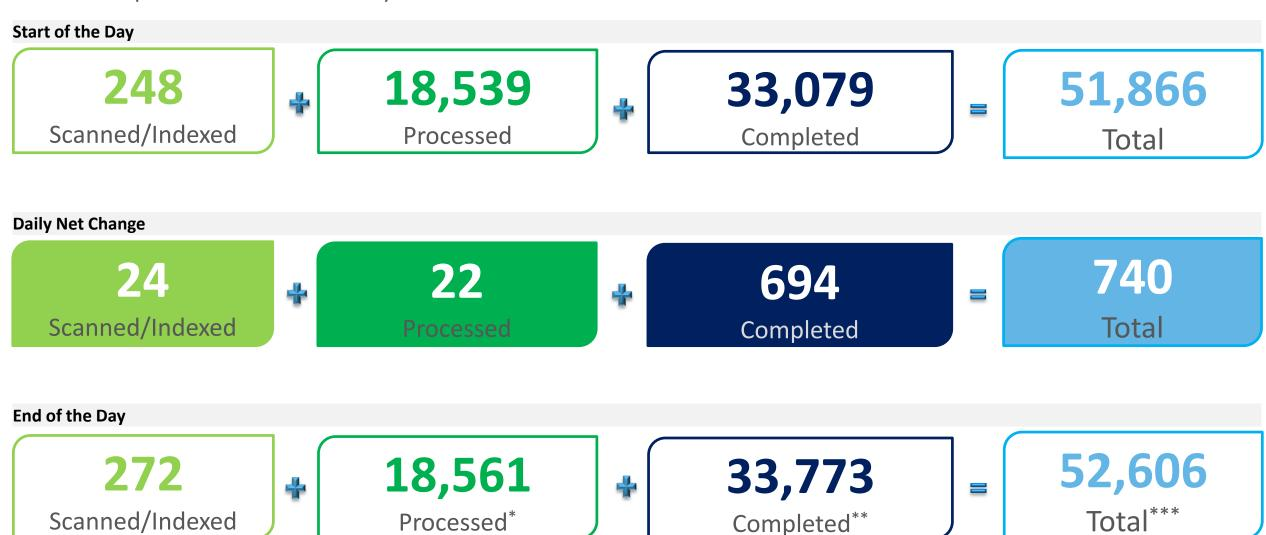
88 P4 incidents

Top Issues Impacting Cases

#	Issue	# Cases Blocking Coverage	Root cause	Resolution
1	RIW closing in error, benefit periods incorrect and overlapping (RIB-8392)	~10	RIW eligibility dates were not created properly	Target code fix date 01-07-2017
2	01A SSN Discrepancy (RIB-11065)	~25	Updated SSN didn't go to MMIS	Target code fix date 01-07-2017.
3	L1B - Application Error - Unable to REI Case (RIB-10722)	1	Proceed through application and attempted to submit the application and the following error message occurs ,"3001: All programs are either terminated or denied.	Fix incremental loop count. Target fix date 01-07-2017.
4	Unable to pass through issuance-details page (RIB-7047)	~10	There were multiple active records found in the tables, data fix ran to update tables with correct information, allowing worker to move pass issuance-details screen.	Target data fix date 01-07-2017.
5	Attendance should be generated using Enrollment hours not auth hours (RIB-10866)	1	The attendance record of a child should be generated considering how many hours a child is enrolled rather than generating it eligible hours.	Target data fix date 1-7-2016

System Application Statistics

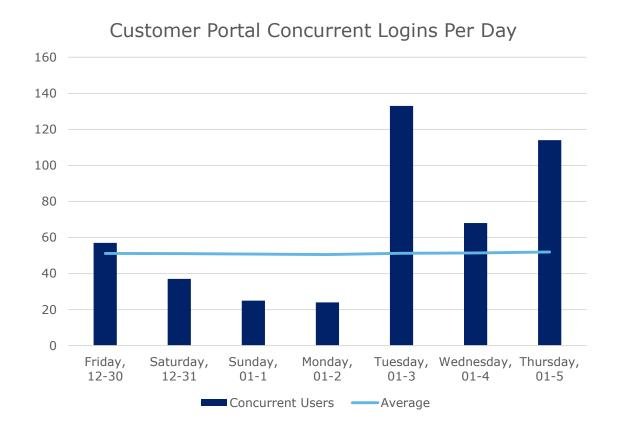
Below provides the applications that have been submitted into the system from September 12th to January 5th



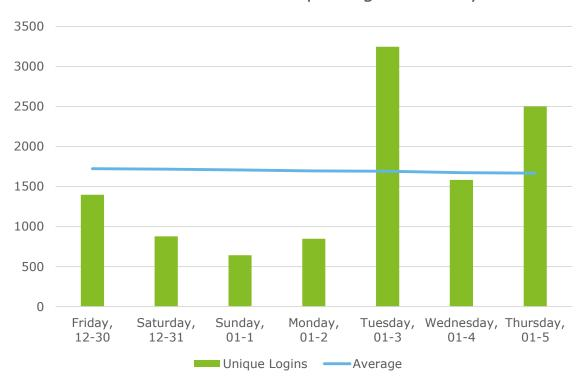
- * Processed applications have gone through the application registration process, but eligibility has not been run.
- ** Completed applications have been processed and have had eligibility run.
- *** Total is the total number of applications present in the system

RIBridges Technical Metrics – Customer Portal

Friday January 6th, 2017 (10:00 AM EDT)



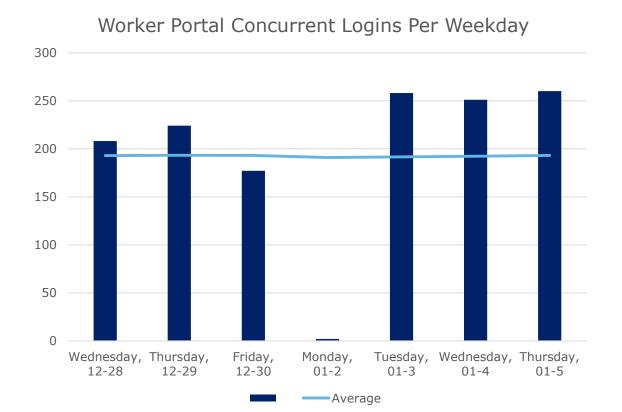
Customer Portal Unique Logins Per Day



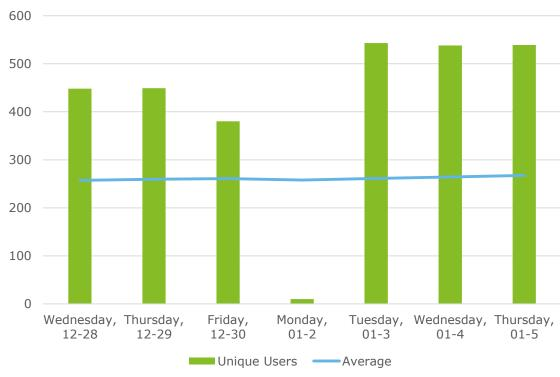
^{*}Concurrent is over five minutes

RIBridges Technical Metrics – Worker Portal

Friday January 6th, 2017 (10:00 AM EDT)







^{*} Concurrent is over five minutes

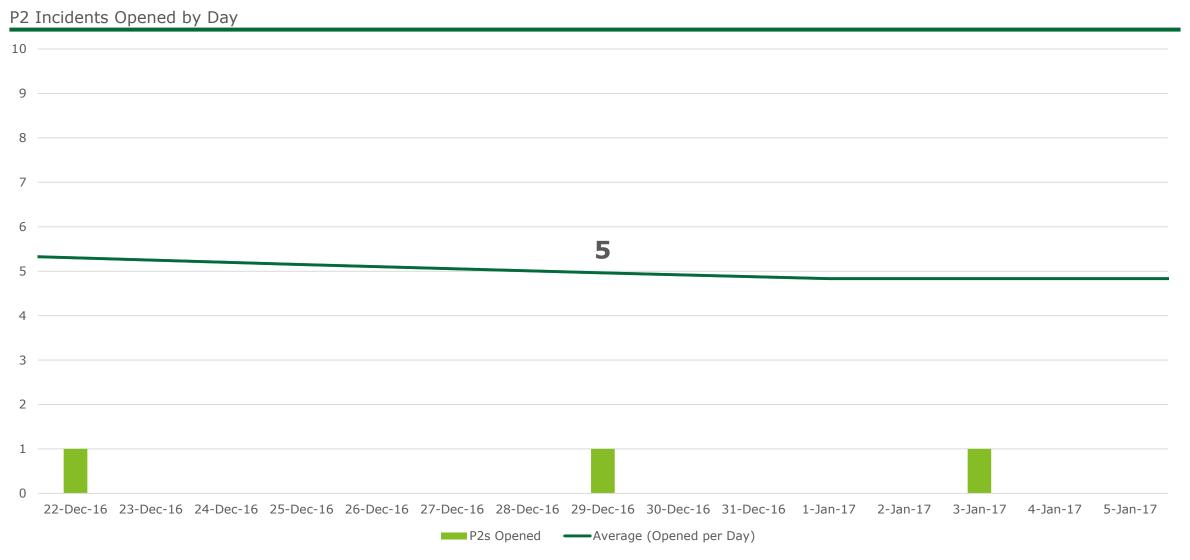
^{**} Exact number of concurrent logins with no exclusions

^{*} Excludes Deloitte and contractor logins prior to 11/30.

^{**} Deloitte and contractor logins included 11/30 and on

RIBridges Technical Metrics – P2 Incident Report

Friday January 6th, 2017 (10:00 AM EDT)



RIBridges Technical Metrics – P2 Incident Report

Friday January 6th, 2017 (10:00 AM EDT)

P2 Cumulative Incidents Open by Day



RIBridges Technical Metrics – Agency Priority 3 Incidents (P3 Blockers)

Friday January 6th, 2017 (10:00 AM EDT)

Total Priority 3 Blocker* Incidents Open by Day

